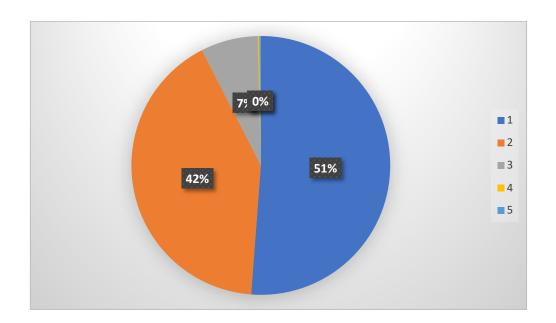
## STUDENTS SATISFACTION SURVEY REPORT 2020-2021

Student Satisfaction Survey is conducted to upgrade the quality of higher education in the Teaching-Learning process. A student will have to respond to all the questions given in the following format with her/his sincere effort and thought. A pilot survey was initially conducted among the students; including both post graduate and under graduate students, to identify the difficulties and expectations of students on various facilities provided in the College. Based on the pilot study a pre-structured questionnaire was designed by incorporating all the variables identified in the pilot survey. All the questions were rated on a five point scale such as Strongly Agree, Agree, Neutral, Disagree and Strongly Disagree with scores 5,4,3,2 and 1 respectively. All the responses were analysed on a percentage scale and shown in the following table.

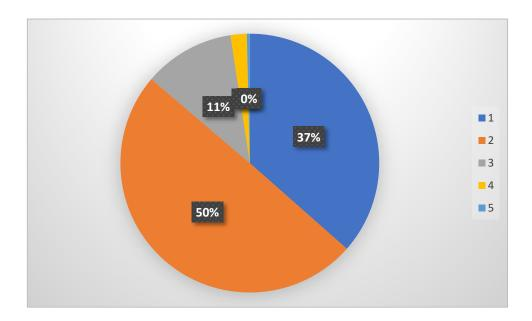
1. The course syllabi is completed within the time schedule in the most effective manner.

Rating	No of students	Percentage
Strongly Agree	279	51.19266
Agree	225	41.2844
Neutral	39	7.155963
Disagree	1	0.183486
Strongly Disagree	1	0.183486
	545	100 %



2. The internal evaluation process is done in a fair and transparent manner by the teachers.

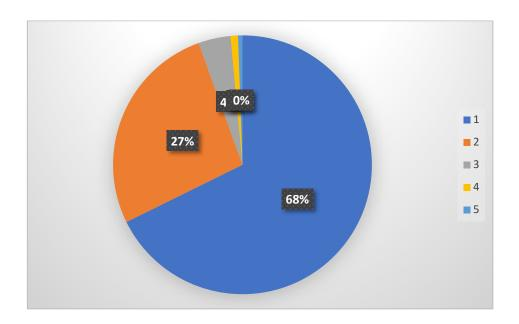
Rating	No of students	Percentage
Strongly Agree	199	36.51376
Agree	271	49.72477
Neutral	62	11.37615
Disagree	11	2.018349
Strongly Disagree	2	0.366972
	546	100



3. The institute takes active interest in promoting internship, student exchange, field visit opportunities for students.

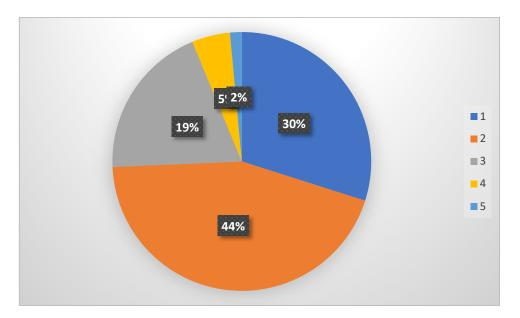
Rating	No of students	Percentage
Strongly Agree	369	67.70642
Agree	146	26.78899
Neutral	22	4.036697
Disagree	5	0.917431
Strongly Disagree	3	0.550459

545	100



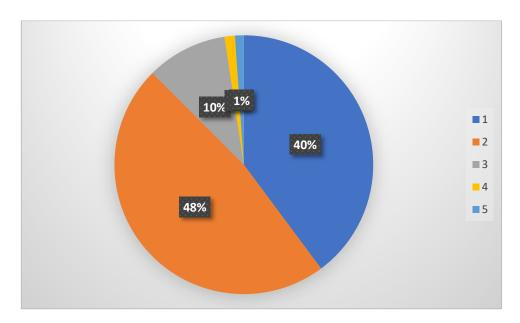
4. Teachers inform you about your expected competencies, course outcomes and program outcomes.

Rating	No of students	Percentage
Strongly Agree	163	29.90826
Agree	242	44.40367
Neutral	106	19.44954
Disagree	26	4.770642
Strongly Disagree	8	1.46789
	545	100



5. Teachers take initiative to ensure proper discipline in the College.

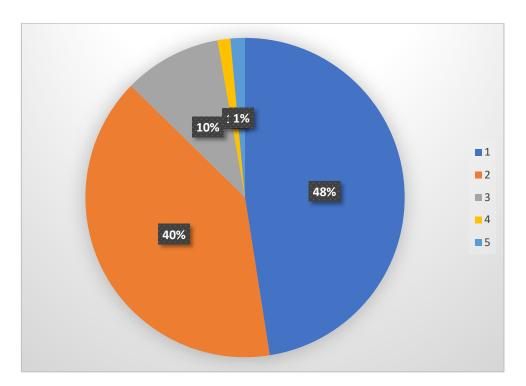
Rating	No of students	Percentage
Strongly Agree	217	39.81651
Agree	260	47.7064220183
Neutral	55	10.09174
Disagree	7	1.284404
Strongly Disagree	6	1.100917
	545	100



6. The College Library have up to date and useful resources that help me with my studies

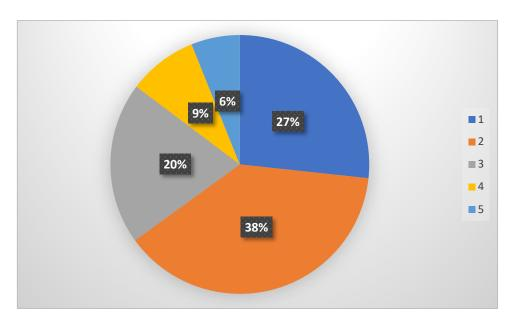
Rating	No of students	Percentage
--------	----------------	------------

Strongly Agree	259	47.52294
Agree	217	39.81651
Neutral	54	9.908257
Disagree	7	1.284404
Strongly Disagree	8	1.46789
	545	100



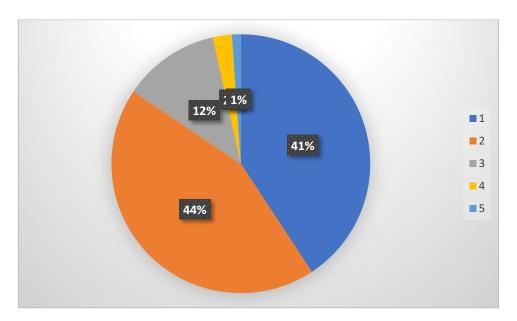
7. The teachers identify your strengths and weaknesses and encourage you with providing right level of challenges

Rating	No of students	Percentage
Strongly Agree	145	26.6055
Agree	208	38.16514
Neutral	110	20.18349
Disagree	47	8.623853
Strongly Disagree	33	6.055046
	545	100



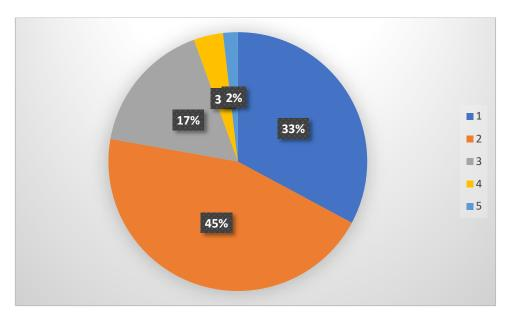
8. College encourages the students to participate in co-curricular activities.

Rating	No of students	Percentage
Strongly Agree	222	40.73394
Agree	238	43.66972
Neutral	66	12.11009
Disagree	13	2.385321
Strongly Disagree	6	1.100917
	545	100



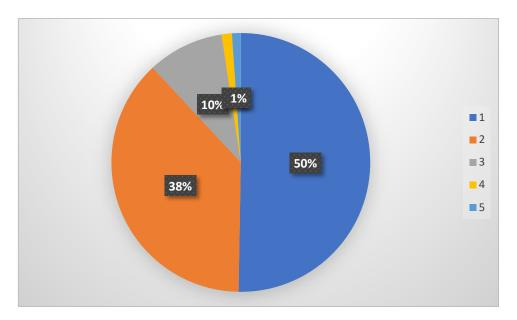
9. College ensures proper training to inculcate soft skills, life skills and employability skills to make you ready for the world of work.

Rating	No of students	Percentage
Strongly Agree	179	32.84404
Agree	245	44.95413
Neutral	91	16.69725
Disagree	20	3.669725
Strongly Disagree	10	1.834862
	545	100



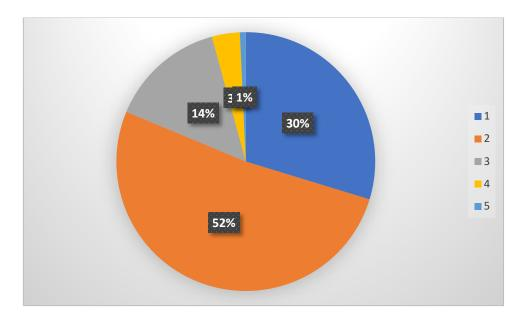
10. The institution makes effort to engage students in the monitoring, review and continuous quality improvement of the teaching learning process.

Rating	No of students	Percentage
Strongly Agree	274	50.27523
Agree	206	37.79817
Neutral	52	9.541284
Disagree	7	1.284404
Strongly Disagree	6	1.100917
	545	100



11. Teachers inform the parents about the student's overall progress after the semester examination

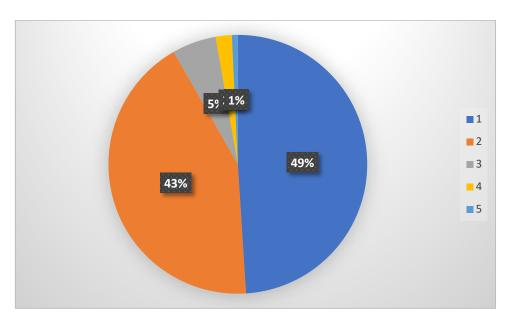
Rating	No of students	Percentage
Strongly Agree	162	29.72477
Agree	281	51.55963
Neutral	79	14.49541
Disagree	19	3.486239
Strongly Disagree	4	0.733945
	545	100



12. Teachers update the attendance in the online software and publish it monthly.

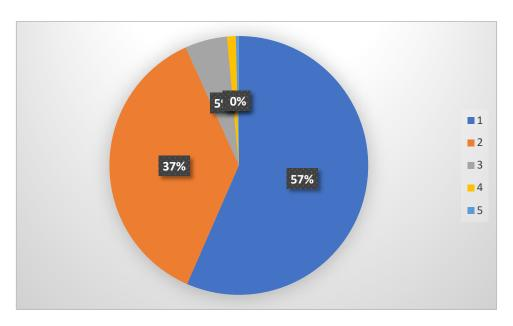
Rating	No of students	Percentage
--------	----------------	------------

Strongly Agree	267	48.99083
Agree	233	42.75229
Neutral	30	5.504587
Disagree	11	2.018349
Strongly Disagree	4	0.733945
	545	100



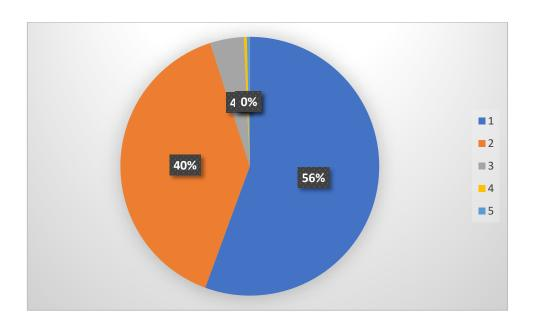
13. Teachers had a thorough knowledge of the subject content and illustrate the concepts through examples and applications.

Rating	No of students	Percentage
Strongly Agree	311	57.06422
Agree	202	37.06422
Neutral	29	5.321101
Disagree	6	1.100917
Strongly Disagree	2	0.366972
	545	100



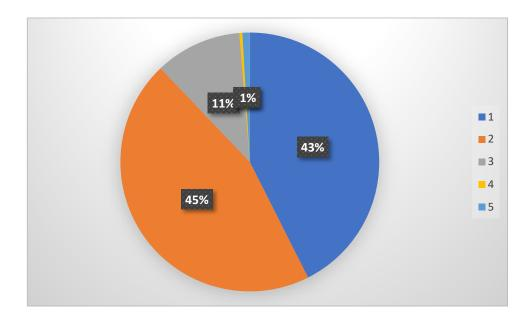
14. Teachers provided opportunities to ask questions freely and clear your doubts.

Rating	No of students	Percentage
Strongly Agree	303	55.59633
Agree	215	39.44954
Neutral	23	4.220183
Disagree	2	0.366972
Strongly Disagree	2	0.366972
	545	100



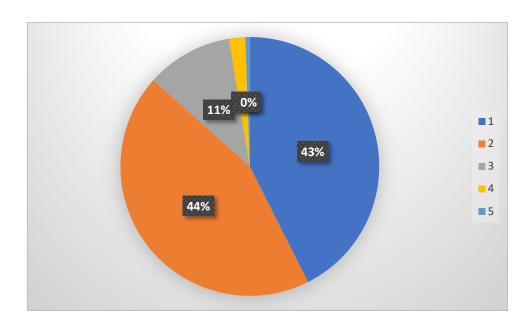
15. The teaching and mentoring process in your institution facilitates you in cognitive, social and emotional growth.

Rating	No of students	Percentage
Strongly Agree	232	42.56881
Agree	247	45.3211
Neutral	59	10.82569
Disagree	2	0.366972
Strongly Disagree	5	0.917431
	545	100



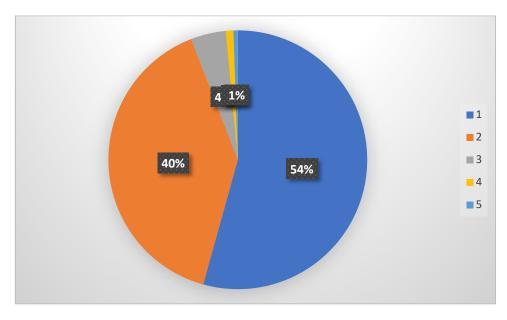
16. Teachers made the subject as interesting as possible and inform you about your expected competencies, course outcomes and programme outcomes

Rating	No of students	Percentage
Strongly Agree	232	42.56881
Agree	240	44.0367
Neutral	59	10.82569
Disagree	11	2.018349
Strongly Disagree	3	0.550459
	545	100



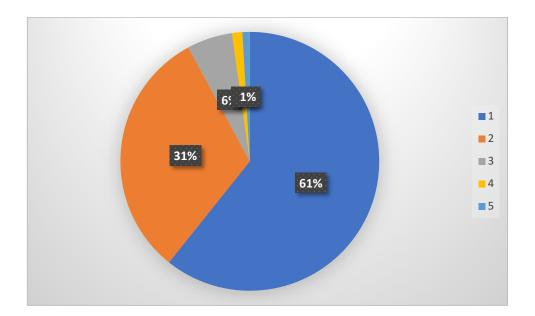
17. Internal Examinations are conducted in an efficient manner and results are published on time.

Rating	No of students	Percentage
Strongly Agree	296	54.31193
Agree	217	39.81651
Neutral	24	4.40367
Disagree	5	0.917431
Strongly Disagree	3	0.550459
	545	100



18. I am happy to recommend the College to others

Rating	No of students	Percentage
Strongly Agree	331	60.73394
Agree	171	31.37615
Neutral	31	5.688073
Disagree	7	1.284404
Strongly Disagree	5	0.917431
	545	100



The survey gives the opinion of students about the efficiency of various facilities available in the college and also about the service provided by the teaching faculty. The overall satisfaction level of the students with the welfare services provided by the College is good. From the survey, more than 90% of the participants responded that they are satisfied with the services rendered by the college. The students are satisfied with their institution is proven as more than 80% of them are happy to recommend the institution to their peers. In addition to the rating of satisfaction level, almost all the students put forth various suggestions for betterment.

Major suggestions are highlighted below:

- ◆ In addition to printed journals, more e-journals have to be included in the list of journals.
- Mentoring and proper monitoring should be improved.
- The College should take measures to avoid Campus politics.
- Steps should be taken to improve classroom facilities.
- Betterment of Canteen facilities and maintenance of college buildings must be ensured.
- More attention to be devoted to improving lab facilities.
- Enhance the opportunity for girls, especially in sports.

- ♦ More workshops and seminars should be conducted and student participation must be ensured.
- Take more steps to make our Campus an eco-friendly one.
- Proper waste management mechanisms should be initiated.
- More classrooms had to be converted to smart rooms.
- ♦ Motivational classes **f** to be organized for those students who have talents but lack confidence.
- The college office should be more student-friendly.
- ♦ Involvement of political parties in the College is high. Better to reduce it and make our campus a politics-free campus.